

Published on Web 05/07/2009

General Synthetic Route to Cell-Permeable Block Copolymers via ROMP

Erin M. Kolonko,[†] Jason K. Pontrello,[†] Shane L. Mangold,[†] and Laura L. Kiessling^{*,†,‡}

Departments of Chemistry and Biochemistry, University of Wisconsin–Madison, Madison, Wisconsin 53706

Received November 27, 2008; E-mail: kiessling@chem.wisc.edu

Abstract: The applications of block copolymers are myriad, ranging from electronics to functionalized resins to therapeutics. The ring-opening metathesis polymerization (ROMP) is an especially valuable reaction for block copolymer assembly because each block can be generated with length control. We sought to use this polymerization to expand the repertoire of block copolymers by implementing a strategy that involves postpolymerization modification of a backbone bearing selectively reactive groups. To this end, we demonstrate that ROMP can be used to synthesize a block copolymer scaffold that possesses three types of functional groups—a succinimidyl ester, an α -chloroacetamide group, and a ketone—each of which can be modified independently. Thus, a single scaffold can be elaborated to afford a wide range of block copolymers. Exploiting this synthetic approach and the length control offered by ROMP, we assemble block copolymers capable of traversing the membrane and entering mammalian cells.

Introduction

Polymers composed of two or more blocks derived from chemically different monomer units are termed block copolymers. The unique properties of block copolymers have led to their use in many applications, including the development of thermoplastic elastomers, nanofabrication, imaging agents, and drug delivery.^{1–3} The majority of block copolymer applications depend on imbuing each block with distinct properties (e.g., hydrophobicity or hydrophilicity), such that the resulting polymer can form a macromolecular assembly.⁴ This blueprint has resulted in preparation of many self-assembling block copolymers. We envisioned soluble, monomeric block copolymers also could be valuable. For example, biologically active block copolymers could be designed in which each domain serves a different biological function. To advance both traditional and nontraditional applications of block copolymers, we sought to develop a divergent synthetic method that could be used to rapidly vary block copolymer composition.

The preparation of well-defined block copolymers requires a living polymerization, that is, a reaction in which chain growth proceeds without competition from chain transfer or termination. Two approaches are typically employed to generate block copolymers: sequential addition of monomers or coupling of two end-functionalized polymer chains. The first strategy is versatile and widely utilized; it has been applied to synthesize block copolymers using numerous types of polymerization

- (1) Duncan, R. Nat. Rev. Drug Discov. 2003, 2, 347-360.
- (2) Lodge, T. P. Macromol. Chem. Phys. 2003, 204, 265-273.
- (3) Shenhar, R.; Norsten, T. B.; Rotello, V. M. Adv. Mater. 2005, 17, 657–669.
- (4) Hadjichristidis, N.; Pitsikalis, M.; Iatrou, H. Adv. Polym. Sci. 2005, 189, 1–124.

reactions, including anionic, cationic, free-radical, and metalcatalyzed.^{2,4} Sequential living polymerization reactions can be used to provide a variety of architectures such as linear di- and triblocks, star block, and cyclic block copolymers.^{5–8}

Another powerful approach for polymer preparation is to assemble a general polymer template that can be modified (Figure 1). This approach has been applied to synthesize homopolymers and random copolymers with biological activities.^{9–15} We envisioned that access to block copolymers that can be modified using nucleophiles present in biological molecules would facilitate the divergent synthesis of new types of bioactive substances, including those that function in protein recruitment and oligomerization, as targeted therapeutics, as probes to study cell–cell recognition or signal transduction, and as intracellular multivalent ligands.

The ring-opening metathesis polymerization (ROMP) has excellent attributes for block copolymer synthesis.^{16,17} Because

- (5) Szwarc, M.; Levy, M.; Milkovich, R. J. Am. Chem. Soc. 1956, 78, 2656–2657.
- (6) Iatrou, H.; Hadjichristidis, N. *Macromolecules* 1992, 25, 4649–4651.
 (7) Fujimoto, T; Zhang, H. M.; Kazama, T.; Isono, Y.; Hasegawa, H.;
- Hashimoto, T. Polymer **1992**, *33*, 2208–2213.
- (8) Yin, R.; Amis, E. J.; Hogenesch, T. E. Macromol. Symp. 1994, 85, 217–238.
- (9) Choi, S. K.; Mammen, M.; Whitesides, G. M. J. Am. Chem. Soc. 1997, 119, 4103–4111.
- (10) Strong, L. E.; Kiessling, L. L. J. Am. Chem. Soc. 1999, 121, 6193-6196.
- (11) Pontrello, J. K.; Allen, M. J.; Underbakke, E. S.; Kiessling, L. L. J. Am. Chem. Soc. 2005, 127, 14536–14537.
- (12) Carrillo, A.; Gujraty, K. V.; Rai, P. R.; Kane, R. S. Nanotechnology 2005, 16, S416–S421.
- (13) Gujraty, K. V.; Joshi, A.; Saraph, A.; Poon, V.; Mogridge, J.; Kane, R. S. *Biomacromolecules* **2006**, *7*, 2082–2085.
- (14) Ladmiral, V.; Mantovani, G.; Clarkson, G. J.; Cauet, S.; Irwin, J. L.; Haddleton, D. M. J. Am. Chem. Soc. 2006, 128, 4823–4830.
- (15) Yang, S. K.; Weck, M. Macromolecules 2008, 41, 346-351.

[†] Department of Chemistry.

[‡] Department of Biochemistry.

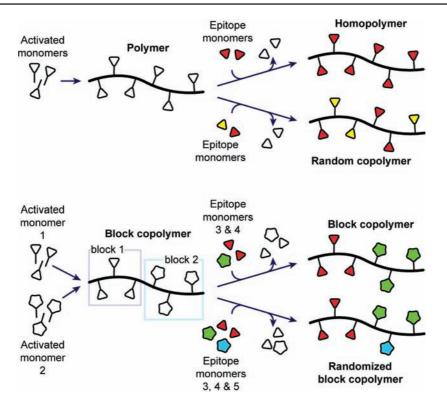


Figure 1. Examples of linear polymer architectures, including two derived from a general homopolymer scaffold (top) and two derived from a general block copolymer scaffold (bottom).

ROMP can be living and initiation rates can exceed propagation rates, defined polymers of low polydispersity can be generated.^{18,19} With ruthenium carbene initiators, polymer length can be regulated by varying the monomer-to-initiator (M/I) ratio.²⁰ Similarly, defined block copolymers can be synthesized by conducting living ROMP, such that when one monomer is consumed, a second is added.²¹ Finally, ROMP also provides the means to cap polymer products with unique end groups.^{22–36}

- (16) Bielawski, C. W.; Grubbs, R. H. Prog. Polym. Sci. 2007, 32, 1-29.
- (17) Singh, R.; Czekelius, C.; Schrock, R. R. *Macromolecules* **2006**, *39*, 1316–1317.
- (18) Trnka, T. M.; Grubbs, R. H. Acc. Chem. Res. 2001, 34, 18–29.
- (19) Schrock, R. R.; Hoveyda, A. H. Angew. Chem., Int. Ed. 2003, 42, 4592–4633.
- (20) Schwab, P.; France, M. B.; Ziller, J. W.; Grubbs, R. H. Angew. Chem., Int. Ed. Engl. 1995, 34, 2039–2041.
- (21) Cannizzo, L. F.; Grubbs, R. H. Macromolecules 1988, 21, 1961–1967.
- (22) Mitchell, J. P.; Gibson, V. C.; Schrock, R. R. Macromolecules 1991, 24, 1220–1221.
- (23) Albagli, D.; Bazan, G. C.; Schrock, R. R.; Wrighton, M. S. J. Am. Chem. Soc. 1993, 115, 7328–7334.
- (24) Schrock, R. R. Tetrahedron 1999, 55, 8141-8153.
- (25) Gibson, V. C.; Okada, T. Macromolecules 2000, 33, 655-656.
- (26) Gordon, E. J.; Gestwicki, J. E.; Strong, L. E.; Kiessling, L. L. Chem. Biol. 2000, 7, 9–16.
- (27) Owen, R. M.; Gestwicki, J. E.; Young, T.; Kiessling, L. L. Org. Lett. 2002, 4, 2293–2296.
- (28) Grubbs, R. H. Tetrahedron 2004, 60, 7117-7140.
- (29) Riegler, S.; Slugovc, C.; Trimmel, G.; Stelzer, F. Macromol. Symp. 2004, 217, 231–246.
- (30) Slugovc, C. Macromol. Rapid Commun. 2004, 25, 1283-1297.
- (31) Hilf, S.; Berger-Nicoletti, E.; Grubbs, R. H.; Kilbinger, A. F. M.
- Angew. Chem., Int. Ed. 2006, 45, 8045–8048.
 (32) Hilf, S.; Kilbinger, A. F. M. Macromol. Rapid Commun. 2007, 28, 1225–1230.
- (33) Hilf, S.; Grubbs, R. H.; Kilbinger, A. F. M. J. Am. Chem. Soc. 2008, 130, 11040–11048.
- (34) Matson, J. B.; Grubbs, R. H. Macromolecules 2008, 41, 5626-5631.
- (35) Hilf, S.; Hanik, N.; Kilbinger, A. F. M. J. Polym. Sci., Part A: Polym.

Chem. 2008, 46, 2913–2921.

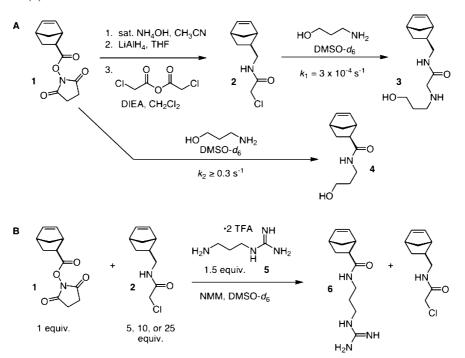
We reasoned that block copolymers with diverse properties could be generated from a single scaffold composed of blocks that can be selectively and nonreversibly engineered to introduce unique groups. To this end, we synthesized two monomers that can undergo a living ROMP and bear groups that can be subsequently transformed chemoselectively with mild conditions that are biologically compatible. Moreover, termination of the polymerization reaction installs a ketone, which serves as a third site for selective modification. With a route to this general scaffold, we identified conditions for the introduction of new functional groups onto each reactive segment. The utility of this approach was demonstrated by the selective conversion of our general copolymer scaffold into a block copolymer that is internalized by mammalian cells.

Results and Discussion

Monomer Design and Synthesis. Our polymer synthesis plan required us to identify monomers with two key attributes. First, they must bear groups that are stable under the polymerization conditions yet capable of participation in subsequent modification reactions. Second, each precursor monomer must possess a group that allows for selective derivatization of each block. Substituted norbornene derivatives are excellent monomers for ROMP, and select derivatives can be used to assemble polymeric scaffolds that can be elaborated.^{10–12,15,36–40} We and others had

- (36) Miki, K.; Kuramochi, Y.; Oride, K.; Inoue, S.; Harada, H.; Hiraoka, M.; Ohe, K. *Bioconjugate Chem.* 2009, 20, 511–517.
- (37) Roberts, K. S.; Sampson, N. S. Org. Lett. 2004, 6, 3253-3255.
- (38) Bertin, P. A.; Gibbs, J. M.; Shen, C. K. F.; Thaxton, C. S.; Russin, W. A.; Mirkin, C. A.; Nguyen, S. T. J. Am. Chem. Soc. 2006, 128, 4168–4169.
- (39) Binder, W. H.; Kluger, C. Macromolecules 2004, 37, 9321-9330.
- (40) Kluger, C.; Binder, W. H. J. Polym. Sci., Part A: Polym. Chem. 2007, 45, 485–499.

Scheme 1. Production of the α -Chloroacetamide-Containing Monomer (A). Pseudo-First-Order Rate Constants for the Reactions of the Monomers with 3-Amino-1-propanol Are Given. Due to the 1000-Fold Rate Difference, Amines React Selectively with the Succinimidyl Ester-Containing Monomer (B)



established the utility of ROMP-derived polymers bearing the succinimidyl ester group.^{10–12,41–43} Though other electrophilecontaining scaffolds have been employed,^{11,15,44–47} their modification reactions are reversible or utilize transition metals; we wanted a process that would form a stable covalent linkage and use mild reaction conditions. Consequently, we focused on the

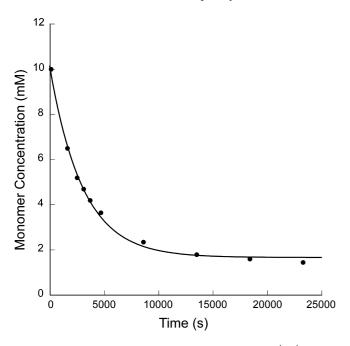
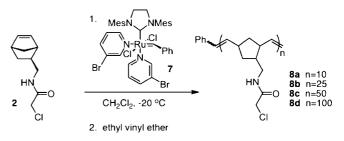
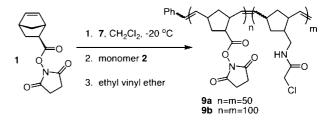


Figure 2. Pseudo-first-order rate constant, $k_{obs} = 3 \times 10^{-4} \text{ s}^{-1}$, for the reaction between monomer **2** (10 mM) and 3-amino-2-propanol (100 mM) was determined by monitoring the decrease in α -chloroacetamide methylene group resonance over time by NMR spectroscopy (see Supporting Information). The monomer concentration was calculated and plotted versus time (above). The k_{obs} was determined using a first order decrease fit [$y = A_{\infty} - ((A_{\infty} - A_0) \exp(-k_{obs}t))$, where y = monomer concentration, t = time, $A_0 =$ initial concentration of **2**, and $A_{\infty} =$ concentration of **2** at t_{∞}).

Scheme 2. Synthesis of α -Chloroacetamide-Substituted Homopolymers



Scheme 3. Synthesis of General Block Copolymers



design of a monomer unit with reactivity orthogonal to that of the succinimidyl ester.

Succinimidyl esters are especially reactive toward amines, a nucleophile present in many biologically active epitopes. Thiolates, which are also employed frequently in biological conjugation processes, are even more nucleophilic than amines. We postulated that this difference could serve our purpose.

- (41) Barrett, A. G. M.; Cramp, S. M.; Roberts, R. S.; Zecri, F. J. Org. Lett. 2000, 2, 261–264.
- (42) Allen, M. J.; Raines, R. T.; Kiessling, L. L. J. Am. Chem. Soc. 2006, 128, 6534–6535.
- (43) Carrillo, A.; Yanjarappa, M. J.; Gujraty, K. V.; Kane, R. S. J. Poly. Sci. A: Polym. Chem. 2006, 44, 928–939.
- (44) Barrett, A. G. M.; Hopkins, B. T.; Kobberling, J. Chem. Rev. 2002, 102, 3301–3323.

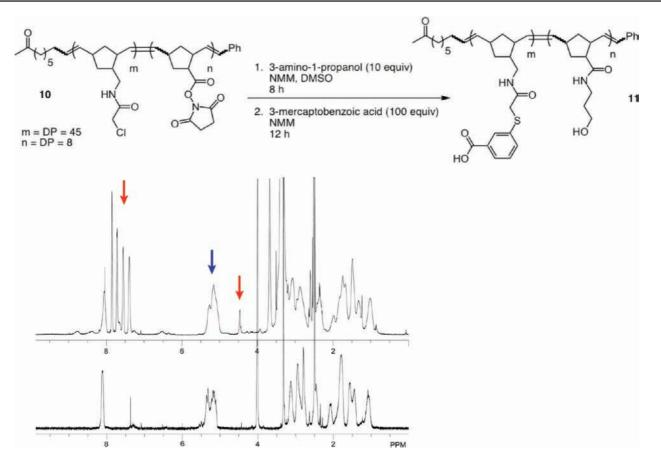


Figure 3. (Top) Synthesis of the substituted block copolymer. (Bottom) ¹H NMR spectra of **10** (bottom) and **11** (top). Percentile conversion (99%) was determined by integration of aromatic and hydroxyl signals (red arrows) of the conjugated functional groups of **11** against the alkene signal (blue arrow) of the polymer backbone.

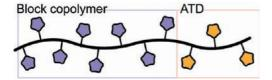


Figure 4. Design for cell-permeable multivalent arrays involves a block copolymer containing an artifical translocation domain (ATD) (yellow) and a block (blue) substituted with groups that serve a separate function.

Specifically, we sought to identify an electrophile with tempered reactivity that could withstand exposure to an amine yet react with a thiolate. An α -chloroacetamide appeared to meet these criteria, and we reasoned that a block displaying this functionality would be stable to reaction of an amine with a succinimidyl ester-bearing block.^{43,48–50} Subsequent treatment with a thiolate would result in the displacement of the chloro groups. In this way, epitopes or functional groups of interest could be appended selectively to each block.

To assess the feasibility of the synthetic strategy, we generated two norbornene derivatives. The amine-reactive succinimidyl

- (46) Harned, A. M.; Zhang, M. J.; Vedantham, P.; Mukherjee, S.; Herpel, R. H.; Flynn, D. L.; Hanson, P. R. Aldrichim. Acta 2005, 38, 3–16.
- (47) Liaw, D. J.; Huang, C. C.; Hong, S. M.; Chen, W. H.; Lee, K. R.; Lai, J. Y. Polymer 2006, 47, 4613–4621.
- (48) Lindley, H. Biochem. J. 1960, 74, 577-584.
- (49) Barglow, K. T.; Cravatt, B. F. Chem. Biol. 2004, 11, 1523-1531.
- (50) Rajakumar, P.; Rasheed, A. M. A.; Rabia, A. I.; Chamundeeswari, D.

Bioorg. Med. Chem. Lett. 2006, 16, 6019-6023.

ester-substituted norbornene **1** is readily accessible.¹⁰ The α -chloroacetamide-substituted monomer 2 was assembled in three steps from norbornene derivative 1 (Scheme 1). With these monomers in hand, we determined their relative rates of reaction using ¹H NMR spectroscopy. Both monomers (10 mM in deuterated DMSO) were combined with 3-amino-1-propanol (10 equiv) in an NMR tube (Scheme 1A). Pseudo-first-order rate constants were determined at 305 K (32 °C) by integrating diagnostic ¹H NMR signals and plotting the concentration of starting material over reaction time. The resulting values were found to be $\ge 0.3 \text{ s}^{-1}$ for 1 and 3 $\times 10^{-4} \text{ s}^{-1}$ for 2 (Figure 2). The rate of reaction for the amine and succinimidyl ester group is a lower limit because the process was complete by the time of the first scan. Accordingly, the minimum pseudo-first-order rate constant was estimated on the basis of 99.9% reaction at 20 s, a time point that allows for the scan delay and sample mixing time. This analysis indicates that the succinimidyl ester is at least 1000-fold more reactive toward amines than is the α -chloroacetamide group.

If the monomers have the requisite selectivity, a competition reaction with an amine should transform the succinimidyl ester into an amide yet leave the α -chloroacetamide monomer untouched. We tested for this anticipated chemoselectivity by treating the monomer with a model amine, *N*-(3-aminopropyl)-guanidine **5** (Scheme 1B).⁵¹ Specifically, the amine (1.5 equiv) was added to a solution of the succinimidyl ester-substituted norbornene (1 equiv), the α -chloroacetamide-substituted nor-

⁽⁴⁵⁾ Xiao, S. J.; Brunner, S.; Wieland, M. J. Phys. Chem. B 2004, 108, 16508–16517.

⁽⁵¹⁾ Kolonko, E. M.; Kiessling, L. L. J. Am. Chem. Soc. 2008, 130, 5626– 5627.

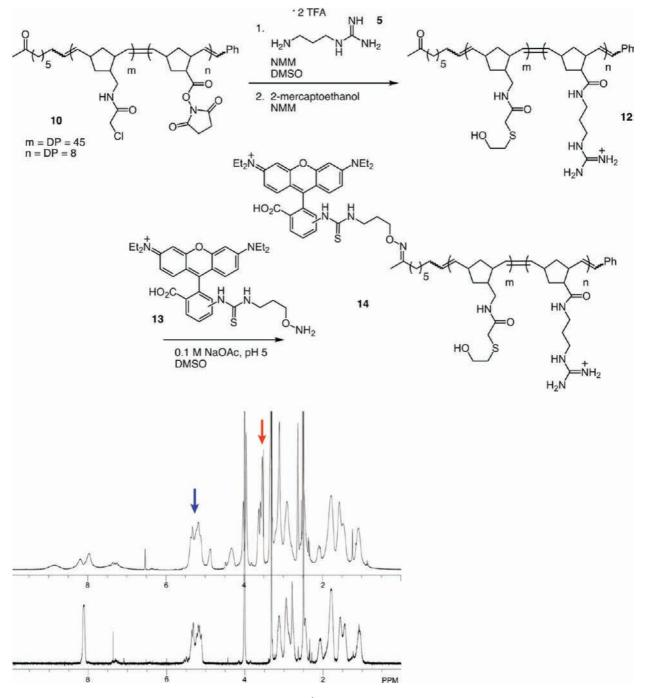


Figure 5. (Top) Synthesis of an end-labeled block copolymer. (Bottom) ¹H NMR spectra of **10** (bottom) and **12** (top). Percentile conversion (98%) was determined by integration of the mercaptoethanol methylene signal (red arrow) **12** against the alkene signal (blue arrow) of the polymer backbone. The guanidinium signals are not distinguishable from those of the norbornene signals of the polymer backbone.

bornene (5, 10, or 25 equiv), and *N*-methylmorpholine in deuterated DMSO. The ratios and conditions were chosen to simulate those employed to modify block copolymers of different lengths. After 8 h, ¹H NMR spectroscopy revealed that all conditions tested resulted in complete conversion of the succinimidyl ester-substituted norbornene to the expected amide, while no reaction of the α -chloroacetamide-substituted norbornene was observed. These experiments support the feasibility of our block copolymer modification strategy.

Given that the α -chloroacetamide group has the necessary stability for block copolymer synthesis, we tested whether a monomer bearing this group would give rise to a living polymerization.⁵² A distinguishing characteristic of a living polymerization is the linear dependence of the number average molecular weight (M_n) on M/I. We therefore assessed the products resulting from exposure of ruthenium complex $7^{53,54}$ to increasing M/I ratios (10:1, 25:1, 50:1, and 100:1) (Scheme 2, n = M/I). Complete consumption of the substituted norbornene **2** was observed within 20 min at -20 °C. The reactions

⁽⁵²⁾ Grubbs, R. H. Angew. Chem., Int. Ed. 2006, 45, 3760-3765.

⁽⁵³⁾ Love, J. A.; Morgan, J. P.; Trnka, T. M.; Grubbs, R. H. Angew. Chem., Int. Ed. 2002, 41, 4035–4037.

⁽⁵⁴⁾ Choi, T. L.; Grubbs, R. H. Angew. Chem., Int. Ed. 2003, 42, 1743– 1746.

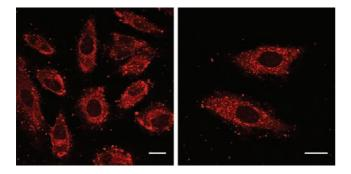


Figure 6. Confocal microscopy images of live HeLa cells incubated with the rhodamine-labeled, mercaptoethanol-substituted block copolymer (14, $2 \mu M$) for 1 h at 37 °C. The block copolymer is internalized by cells and localized in both endocytic vesicles (punctate fluorescence) and in the cytoplasm (diffuse fluorescence). Bar = 25 μ m.

were terminated with ethyl vinyl ether²⁰ to yield the homopolymers 8a-d. The resulting polymers were characterized by ¹H NMR and gel permeation chromatography (GPC) to afford the $M_{\rm n}$ and polydispersity index (PDI), respectively. A linear relationship between the M_n values and the M/I ratios (see Supporting Information) was observed. These results indicate the polymerization is living, and they suggest that compound 2 can be used for block copolymer generation. Accordingly, norbornene 1 was exposed to ruthenium initiator 7 (Scheme 3, n = M/I). After thin-layer chromatography indicated that the monomer was consumed, the α -chloroacetamide-containing monomer (2) was added. The polymerization was allowed to proceed, and after the second monomer was consumed, the reaction was terminated with an enol ether to form polymers 9a-b. Characterization of these materials by GPC indicated that they have narrow PDI values of 1.2 and 1.3, respectively, and the expected mass. These observations indicate that the α -chloroacetamide-substituted norbornene can undergo living polymerization and can be utilized in the generation of defined block copolymers.

Our next objective was to determine whether each block could be modified independently. To this end, **1** was exposed to initiator **7** at a M/I ratio of 10:1 and **2** was subsequently introduced using a M/I of 50:1 (Figure 3). The polymerization reaction was terminated with 10-methoxydec-9-ene-2-one¹¹ to afford copolymer **10**, which bears a ketone end-cap. Integration of the alkene, α -chloroacetamide methylene, and phenyl proton signals indicates that the degree of polymerization (DP) of the succinimidyl ester block is 8 and that of the α -chloroacetamide block is 45. Moreover, the block copolymer product retains a narrow PDI of 1.12, as determined by GPC analysis.

To test whether the block copolymer possesses the desired reactivity, we employed two different prototype nucleophiles: the amine 3-amino-1-propanol and the thiol 3-mercaptobenzoic acid. These compounds have ¹H NMR signals that are distinct from each other and the polymer backbone. The functionalized block copolymer was generated by first exposing compound 10 to 3-amino-1-propanol (10 equiv), such that the succinimidyl ester monomer units (DP = 8) undergo reaction (Figure 3). Subsequent treatment with 3-mercaptobenzoic acid (100 equiv) resulted in the alkylation of the α -chloroacetamide monomer units (DP = 45) to afford polymer **11**. Integration of the ¹H NMR spectrum confirmed the presence of an average of eight conjugated 3-amino-1-propanol moieties and 45 3-mercaptobenzoic acid groups. These data indicate that compound 10 has the desired selective reactivity; consequently, it can be used as a scaffold to expedite the synthesis of diverse block copolymers.

Copolymers Possessing an Intracellular Delivery Block. To illustrate the utility of the synthetic route, we used it to synthesize materials capable of crossing the cell membrane. Polymeric ligands are valuable probes of cell surface receptorligand interactions, 55-63 but most polymers are not cell permeable. Bioactive polymers that can function within the cell could serve as powerful tools to investigate and control new types of biological processes. We reported previously that ROMP can be used to synthesize a polymeric artificial translocation domain (ATD),⁵¹ and we postulated that merging the ATD strategy with the synthetic method described herein would yield cell-permeable block copolymers (Figure 4). To test this idea, we used the general scaffold 10 to form a copolymer in which one block was designed to function as an ATD. The ATD was generated by exposure of the polymer to N-(3-aminopropyl)guanidine 5^{51} to convert the succinimidyl esters to amides, thereby leaving the α -chloroacetamide-substituted block available for subsequent functionalization (Figure 5). We incorporated mercaptoethanol into the second block because its distinct ¹H NMR signals facilitated the characterization of the polymer product 12. The data indicate that a conversion of 99% was attained. For subsequent visualization using fluorescence microscopy, a fluorophore was appended to the polymer via selective reaction of the terminal ketone moiety with rhodamine B derivative 13⁵¹ to form an oxime (82% conversion). Thus, block copolymer 14 is the product of three different chemoselective reactions, providing an unprecedented level of chemical control over polymer modification and diversification.

This strategy is advantageous, as the synthesis of polymer **12** illustrates. Specifically, the presence of the guanidinium groups in **12** usually would require these groups be present in the corresponding monomer. Monomers bearing guanidinium groups are not soluble in organic solutions, yet the ruthenium catalyst that we employed is not water-soluble. Additionally, even if conditions could be found to carry out the polymerization (i.e., mixed solvent systems) control over polymer polydispersity would be compromised. Indeed, all of the previous routes to guanidinium-substituted polymers have employed postpolymerization modification.^{42,62,64,65} Our general strategy also could be used to make block polymers in which intact proteins are attached to the polymer via reaction of a cysteine side chain,⁶⁶ and these are materials that could not be accessed by monomer polymerization.

- (55) Mortell, K. H.; Gingras, M.; Kiessling, L. L. J. Am. Chem. Soc. 1994, 116, 12053–12054.
- (56) Maynard, H. D.; Okada, S. Y.; Grubbs, R. H. J. Am. Chem. Soc. 2001, 123, 1275–1279.
- (57) Kiessling, L. L.; Gestwicki, J. E.; Strong, L. E. Angew. Chem., Int. Ed. 2006, 45, 2348–2368.
- (58) Lee, Y.; Sampson, N. S. Curr. Opin. Struct. Biol. 2006, 16, 544–550.
- (59) Smith, D.; Pentzer, E. B.; Nguyen, S. T. *Polym. Rev.* **2007**, *47*, 419–459.
- (60) Puffer, E. B.; Pontrello, J. K.; Hollenbeck, J. J.; Kink, J. A.; Kiessling, L. L. ACS Chem. Biol. 2007, 2, 252–262.
- (61) Binder, J. B.; Raines, R. T. Curr. Opin. Chem. Biol. 2008, 12, 767–773.
- (62) Mangold, S. L.; Carpenter, R. T.; Kiessling, L. L. Org. Lett. 2008, 10, 2997–3000.
- (63) Courtney, A. H.; Puffer, E. B.; Pontrello, J. K.; Yang, Z. Q.; Kiessling, L. L. Proc. Natl. Acad. Sci. U.S.A. 2009, 106, 2500–2505.
- (64) Kolonko, E. M.; Kiessling, L. L. J. Am. Chem. Soc. 2008, 130, 5626– +.
- (65) Alfred, S. F.; Lienkamp, K.; Madkour, A. E.; Tew, G. N. J. Polym. Sci., Part A: Polym. Chem. 2008, 46, 6672–6676.
- (66) Bontempo, D.; Heredia, K. L.; Fish, B. A.; Maynard, H. D. J. Am. Chem. Soc. 2004, 126, 15372–15373.

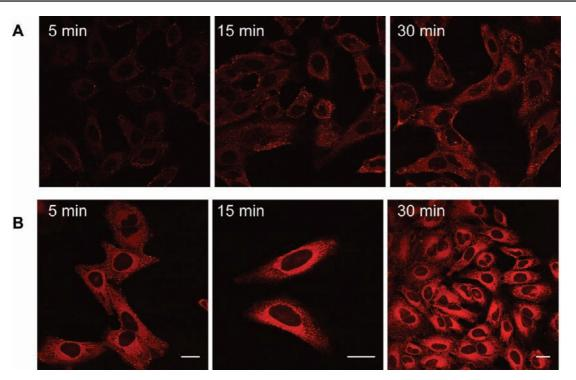


Figure 7. HeLa cells were treated with the rhodamine-labeled, mercaptoethanol-substituted block copolymer (14) at 2 (A) or 10 μ M (B) concentrations for varying amounts of time at 37 °C. The block copolymer (2 μ M, A) is present in both vesicles and the cytoplasm after incubation as brief as 5 min; fluorescence increases in both locations over time. The cytoplasmic localization is more pronounced when the cells are treated with a higher concentration of block copolymer (10 μ M, B). Bar = 25 μ m.

Block Copolymer Internalization. To determine whether block copolymer 14 can be internalized by cells, we used confocal microscopy. HeLa cells were incubated at 37 °C in a humidified, 5% CO₂ atmosphere for 1 h with the fluorophorelabeled block copolymer 14 (2 μ M) (Figure 6). Fluorescence microscopy revealed that the block copolymer is internalized, as indicated by its localization in vesicles and the cytoplasm. Compared with the ATD alone,⁵¹ the block copolymer is taken up similarly. In contrast, a mercaptoethanol-substituted homopolymer lacking the ATD failed to undergo internalization (see Supporting Information). These data demonstrate that the ATD block can promote uptake of macromolecules, including block copolymers. We showed previously that a guanidiniumsubstituted homopolymeric ATD is taken up by cells via endocytosis, a process that occurs at physiological temperature but not at low temperature.⁵¹ We correspondingly assessed whether the block copolymer uptake is temperature-dependent. When cells were incubated for 1 h at 4 °C with copolymer 14 $(5 \,\mu\text{M})$, no internalization was observed (data not shown). Thus, like 1, the guanidinium-substituted homopolymer and the block copolymer gain entry via an endocytic pathway of entry. These results highlight the utility of our synthetic route for generating copolymers with new functions.

To ascertain the time scale of internalization and escape from the endosomes, cells were treated with the rhodamine-labeled copolymer **14** (2 or 10 μ M) for varying amounts of time (5 min to 1 h) (Figure 7). The copolymer (2 μ M) could be detected not only in vesicles near the membrane but also in the cytoplasm after only 5 min (Figure 7A). These data indicate that uptake is rapid. Additionally, the mercaptoethanol-substituted block copolymer was localized predominantly in the cytoplasm, which reveals that it is not restricted to endosomal compartments (Figure 7B). Accordingly, the guanidinium group-bearing ATD can serve as a delivery agent for macromolecules, and the block copolymer backbone reported here can be used to create cellpermeable multivalent ligands.

Conclusions

We have generated a block copolymer scaffold via ROMP that is amenable to selective functionalization with nucleophilic groups. This single reactive scaffold can be employed to create a large number of unique polymers and copolymers with a wide variety of properties. To illustrate the utility of the synthetic strategy, we converted the scaffold to cell-permeable block copolymers. Indeed, the general block copolymer synthetic strategy described herein could be used to generate agents for many applications. For example, we envision this approach can yield block copolymers that can serve as delivery vehicles for targeted therapeutics. In addition, it can yield block copolymers that promote the formation of intracellular protein assemblies that elicit desirable biological responses.

Acknowledgement. This research was supported by NIGMS of the NIH (GM049975). We thank K.A. Dickson, T.-Y. Chao, and R. T. Raines for helpful discussions. Confocal microscopy was performed at the W. M. Keck Laboratory for Biological Imaging at the University of Wisconsin-Madison. E.M.K. acknowledges the NIH Chemistry-Biology Interface Training Program for a predoctoral fellowship (GM008505). The NMR facility is supported in part by the NSF (CHE-0342998 and CHE-9629688) and the NIH (RR13866).

Supporting Information Available: Experimental preparations and characterization of compounds. This material is available free of charge via the Internet at http://pubs.acs.org.

JA809284S